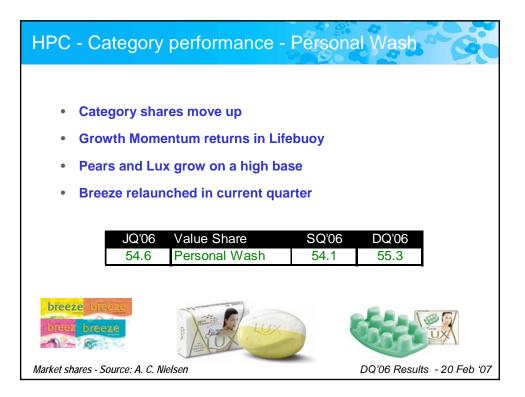


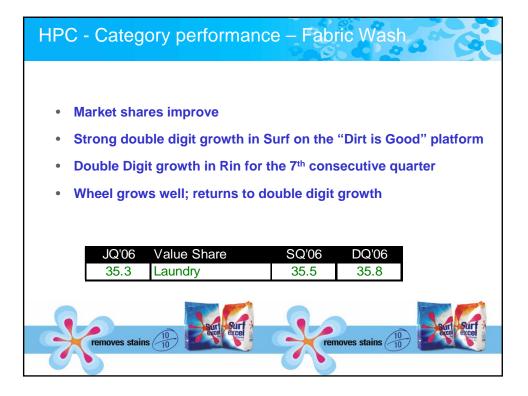
Sales summary	9		~ G	3	
Rs Crores	DQ'06	DQ'05	Growth%		
HPC	2287	2118	8.0		
Foods	491	442	10.9		
FMCG	2777	2560	8.5		
Exports	347	357	(2.8)		
Others	31	34	(7.9)		
Continuing business	3156	2951	6.9		
Discontinued business	0	23			
Net Sales	3156	2974	6.1		
DQ'06 Results - 20 Feb '0					

Category Wise Sales growths		a (3)	
	Growth %^^		
Soaps & Detergents	<u>DQ'06</u> 10.3	<u>2006</u> 12.9	
Personal Products	4.4^	15.7^	
Beverages	7.7	3.8	
Processed Foods	15.7	21.1	
Ice Cream	50.6	38.5	
FMCG	8.5	13.0	
 ^ Adjusted for discontinued business (Nihar) ^ Excludes Other Segmental Income 	DQ'06 F	Results - 20 Feb '07	

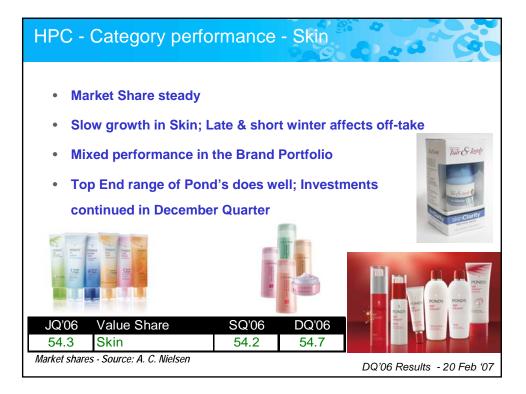
Category Wise Sales growths		a . Q	
	Growth %^^		
Soaps & Detergents	<u>DQ'06</u> 10.3	<u>2006</u> 12.9	
Personal Products	4.4^	15.7^	
Beverages	7.7	3.8	
Processed Foods	15.7	21.1	
Ice Cream	50.6	38.5	
FMCG	8.5	13.0	
 Adjusted for discontinued business (Nihar) Excludes Other Segmental Income 	DQ'06 F	Results - 20 Feb '07	

All key HPC categories grow	
Laundry Shampoo Skin Personal Wash Toothpaste	 ↑ ↑ ↑ ↑ ↑ ↑ ↑
HPC Growth	8.0%
^ Adjusted for discontinued business (Nihar)	DQ'06 Results - 20 Feb '07





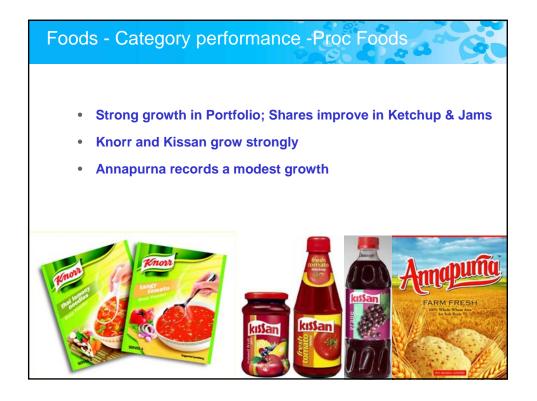






Foods Topline	
Tea Coffee Icecream Salt Atta Culinary	
Foods Growth	10.9%
	DQ'06 Results - 20 Feb '07

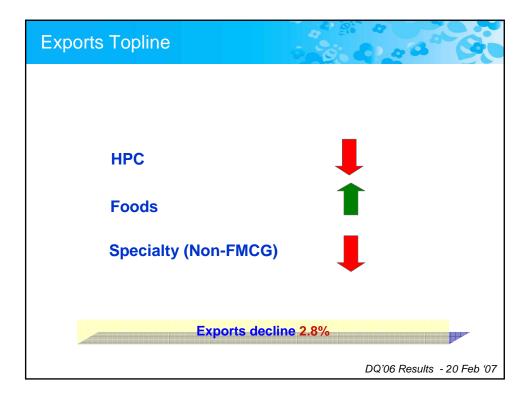






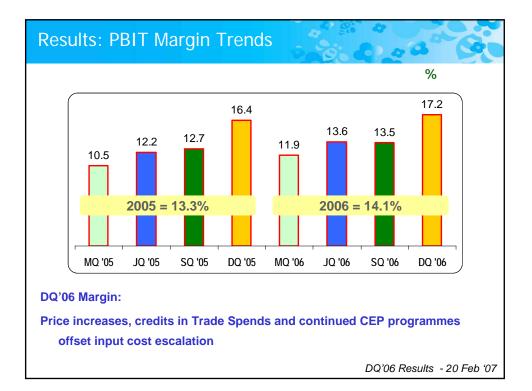










6	9		4 4 4
Rs Crores	DQ'06	DQ'05	Growth%
PBIT	543	488	11.3
PBIT margin (percentage)	17.2	16.4	1 80 bps
Financial Income (Net)	28	23	20.9
РВТ	571	511	11.8
PAT bei	483	439	10.2
Exceptional Items	28	82	(66.3)
Net Profit	511	521	(1.9)

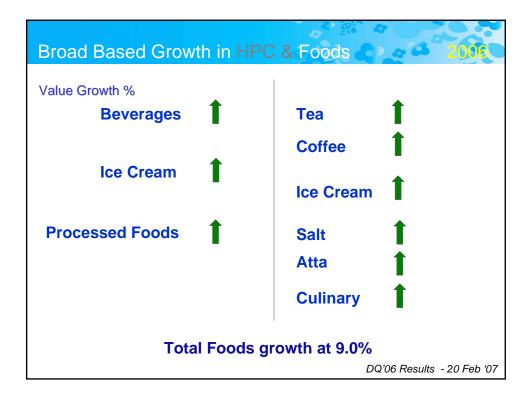


Results - Exceptional items (Net of tax	DQte
	Rs crores
Item (Rs crores)	DQ'06
Profit from sale of 51% share in Subsidiary	36.7
Revision in Superannuation Costs	21.9
Restructuring Costs in Foods	(30.9)
Total	27.8
	DQ'06 Results - 20 Feb '07

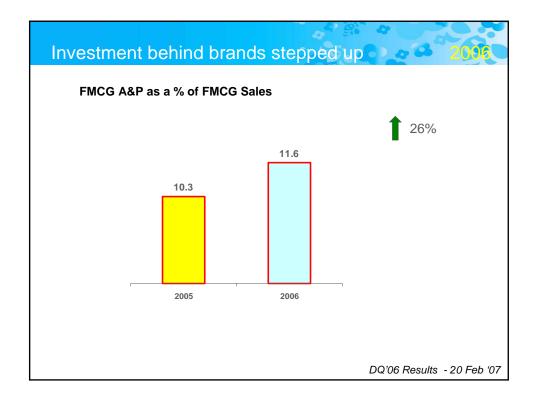








Sal	Sales and Results - 2006					
	Rs Crores	2006	2005	Growth%		
l	Sales	12103	11061	9.4		
	РВІТ	1709	1471	16.2		
	РВТ	1862	1604	16.0		
	РАТ	1540	1355	13.7		
	Net Profit	1855	1408	31.8		
	EPS (Rs)	8.40	6.40	31.3		
		•	8	•		
			DQ	06 Results - 20		



Dividend		0 00	6
Board recommends a final dividend of	of Rs 3.00 pe	er share	
Dividend Per Share of Re 1	2006	2005	
Interim	3.00	2,50	
Distribution Tax	0.42	0.33	
Total Interim Dividend	3.42	2.83	
Final	3.00	2.50	
Distribution Tax	0.42	0.33	
Total Final Dividend	3.42	2.83	
Total Distribution (Incl Tax)	6.84	5.66	
		DQ'06 Results	- 20 Feb '07

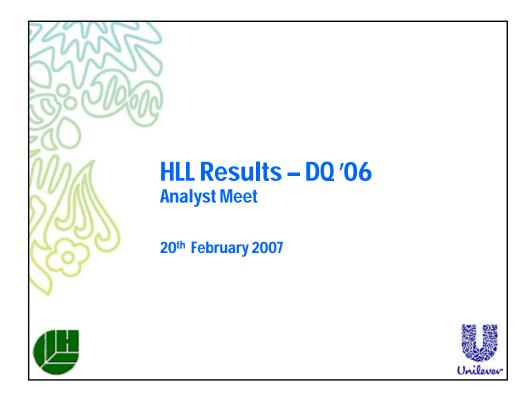


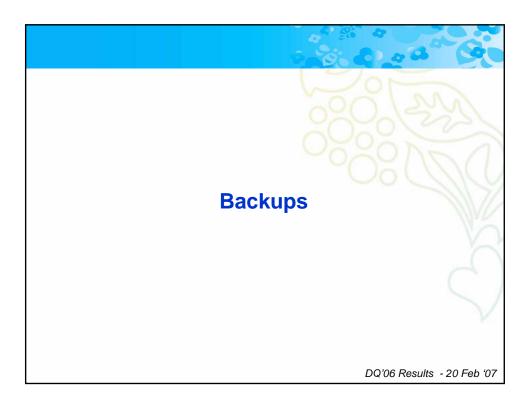




DQ'06 Results - 20 Feb '07







PARTICULARS	DQ'05
Profit on transfer of Plantation divisions to subsidiaries	89
Profit on disposal of trade investment	44
One time reduction in tax liability on account of integration of TOCDL	23
Provision for diminution in value of investments in subsidiary companies / Joint ventures	(33)
Provision towards impairment of tangible / intangible assets of a business	(25)
Cost arising out of termination of sourcing arrangement	(10)
Compensation under VRS	(6)
EXCEPTIONAL ITEMS	82

Market	Market shares						
Value share %							
	Category	Apr-06	Dec-06				
	Laundry	35.0	36.0				
	Shampoo	47.7	47.5				
	Skin	53.7	54.7				
	Personal Wash	55.4	55.4				
	Toothpaste	30.0	30.0				
	Теа	25.6	24.3				
	Instant Coffee	46.4	41.9				
			DQ'06 Result	s - 20 Feb '07			